

Part No.: V211-002 Name: Steel 6 Step Stairway (700 wide) Weight: 74 kg Standard: EN 12811-1 Material: Galvanised Steel Dimensions: mm

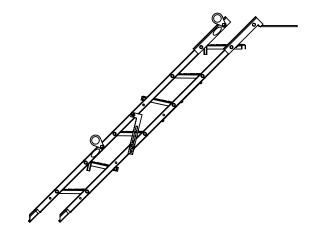


This Technical Document must always be used in conjunction with **HAKI's General Qualifications** -See below

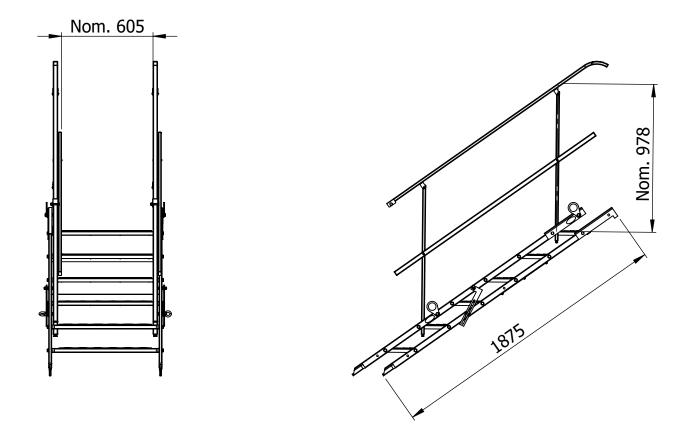
- 1. <u>Always</u> plan your work and installation
- 2. <u>Always</u> select the right equipment
- 3. Always regularly inspect your system



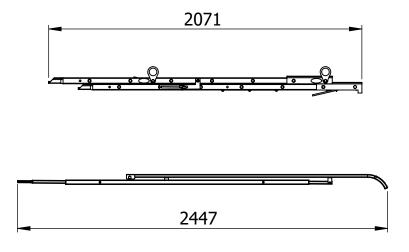




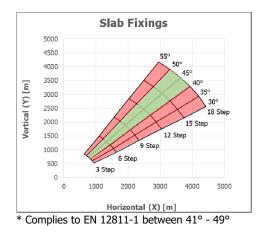




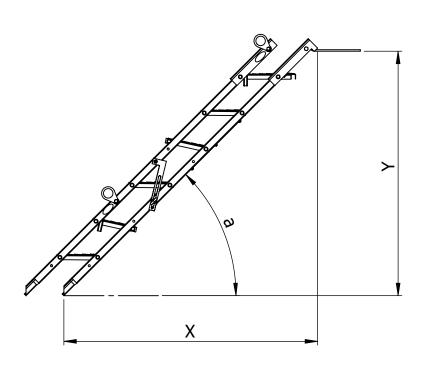
Transport Lengths

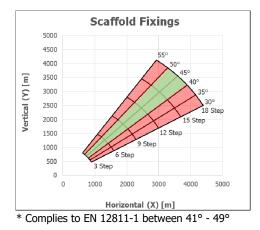




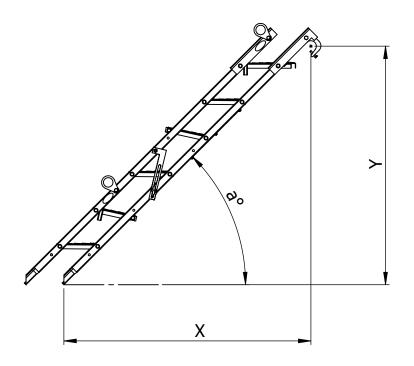


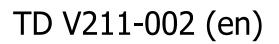
Slab Fixings			
Angle (a°)	Х	Y	
30	1635	917	
35	1549	1051	
40	1451	1176	
41	1430	1200	
45	1324	1293	
49	1247	1379	
50	1223	1400	
55	1094	1496	



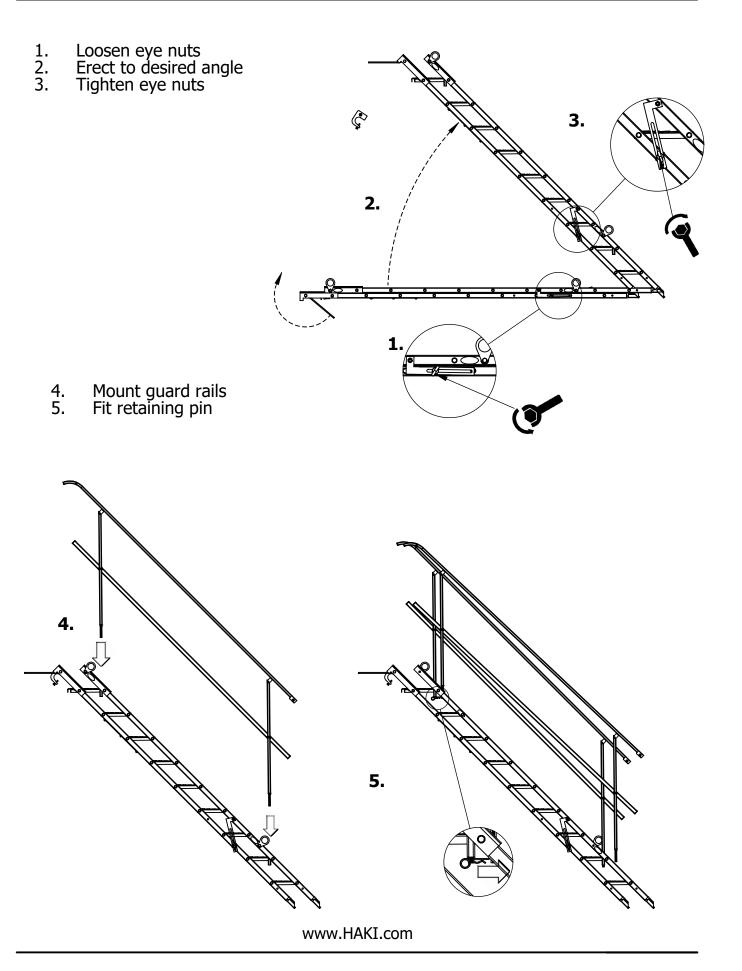


Scaffold Fixings			
Angle (a°)	Х	Y	
30	1589	881	
35	1506	1016	
40	1412	1143	
41	1392	1168	
45	1307	1262	
49	1215	1350	
50	1192	1371	
55	1068	1470	

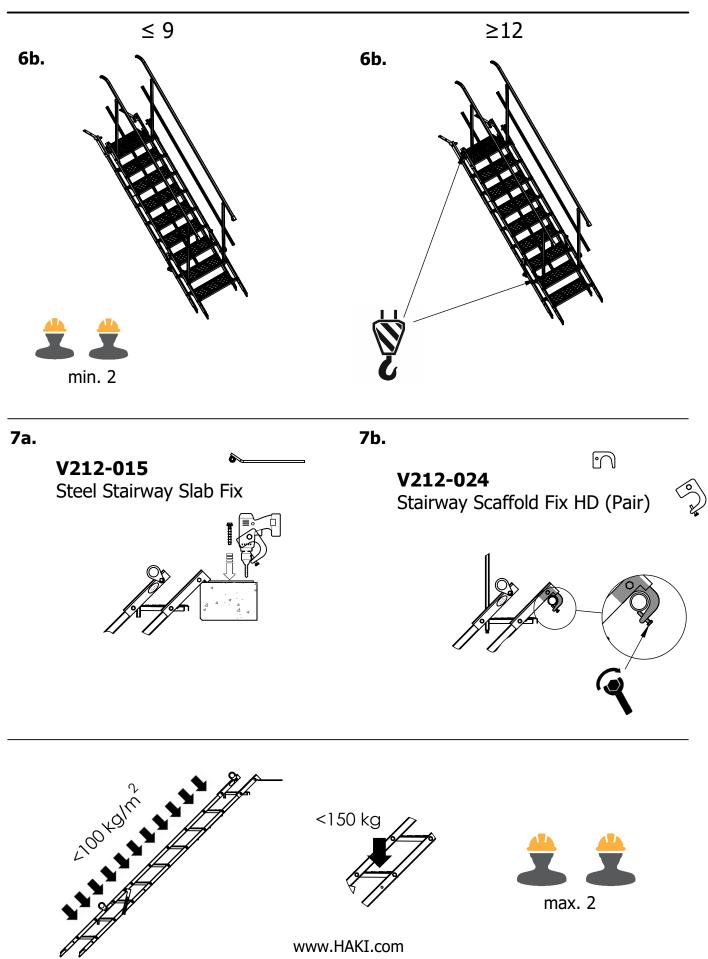






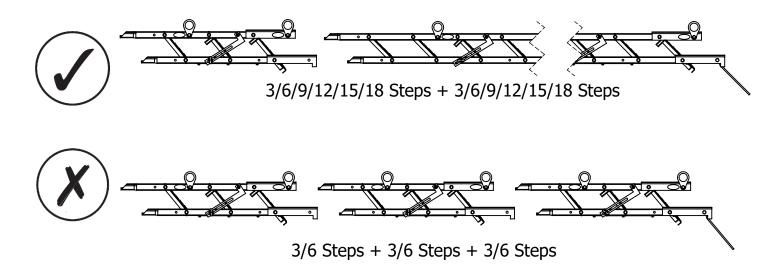


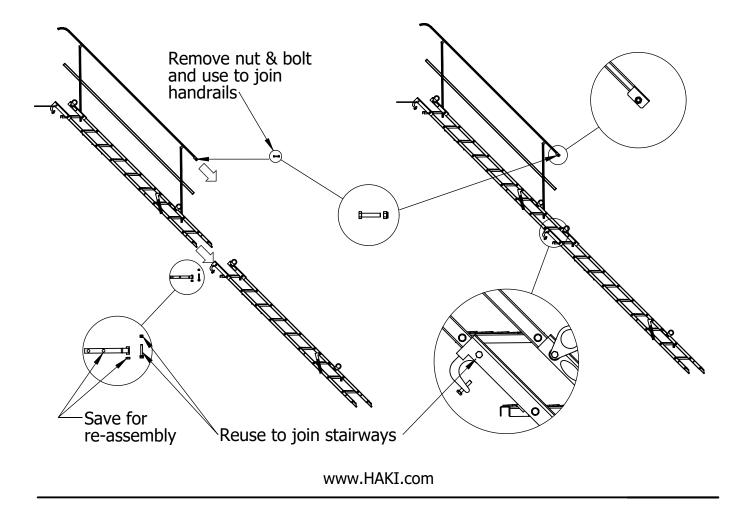
2246 - Subject to changes





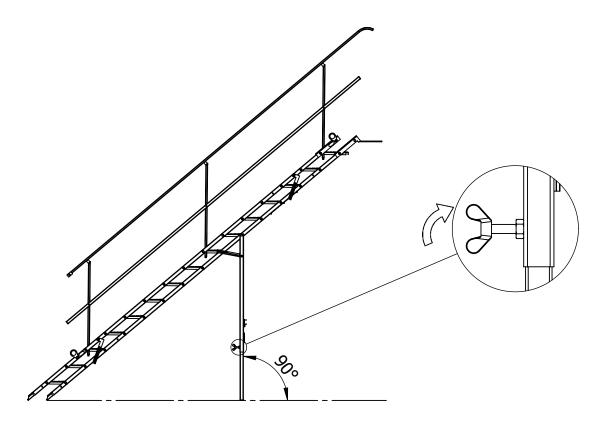
Joining Stairways - Max. 21 Steps



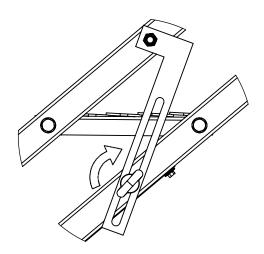


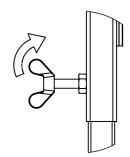


Stairways support - 18 & 21 steps











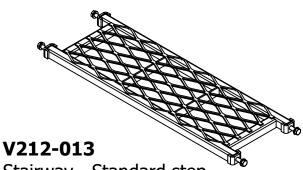
Spare parts

V212-022

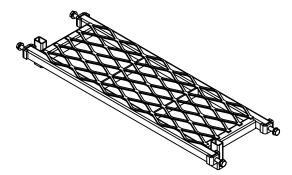
Stairway lock Pair



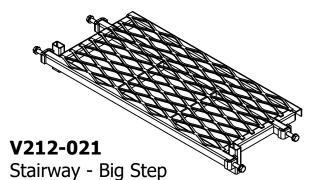
V212-024 Stairway Scaffold Fix HD (Pair)



Stairway - Standard step



V212-014 Stairway - Standard step handrail



0

V214-018 Stairway Lifting Rings Set of 4



For other parts and more information, please contact vertemax.



General Qualifications



These General Qualifications are applicable to all HAKI products and must always be read in conjunction with each products Technical Documentation (TD).

General Always check general product condition before use If in doubt always call by contracting a neuroscriptic

- If in doubt always ask by contacting a representative of HAKI
- Reject any damaged or rusty components
- HAKI products and systems provide temporary protection during construction activity.
- HAKI products are NOT tested or intended:
 - to withstand impact by any vehicle,
 - to support or provide control of the public,
 - for the containment of bulk materials.

Always Plan your works

- Take note of location, proximity to permanent and temporary hazard structures.
- Take note of dimensions, layout and access areas.
- Always identify both the fall hazard for the installer and the falling materials hazard for persons and property below.
- These identified hazards should also be considered on dismantling.
- HAKI strongly recommends seeking competent Work at Height advice if in any doubt about the installer's or other's safety.
- Note the component weight as given on the TD sheets and ensure suitable handling equipment is available.
- Ensure local site Risk Assessment / Method Statement detail is observed and followed.

Fixing selection

- All fixings should be confirmed as suitable for the chosen application site.
- Material type and thickness, edge proximity, depth of embedment, and proximity to other fixings, all impact the strength of a fixing. Please refer to manufacturer's instructions for fixing guidance and limitation.
- The dimensions for installation and the load capacity should be confirmed by the fixing manufacturer for each application.
- Competent fixings advice should be sought if in any doubt.

Fine mesh containment

- Note that the addition of any fine containment mesh (such as on barriers or safety nets) increases the wind load attracted to the supports.
- Technical advice must be sought before any such addition.

Weather

- HAKI products and systems can be adversely impacted by significant wind speeds. Please note limitations on product TD and take any recommended remedial action. If in doubt, contact a HAKI representative.
- If in doubt, cease work, and use additional protection measures as required.
- All safety systems should be kept clear of ice and snow.

Inspection

- All installed systems should be checked at least once every 7 days by a competent person, to ensure its continued integrity and that there are no signs of any potential failing.
- We recommend that these checks are recorded in a site log.
- Please ensure any defective product identified during inspection is replaced immediately.

Loading

- Any HAKI products subjected to loading, or used in anger, should be assessed to ensure it continues to provide the necessary protection. If this involves removing from service you must ensure the area is otherwise protected.
- The system should then be fully inspected, any components replaced as necessary, and the installation confirmed as fit for continued use by a competent person.

Storage

- HAKI recommends the use of its own storage and transit solutions.
- Take careful note of lifting and loading limits.
- All components should be stored in a manner that limits any detrimental environmental effect

due to weather or corrosive substances.

Traceability

• All HAKI products are traceable.

Кеу		
	Symbol	Meaning
1.	00	Tech Data
2.		If in doubt, check online @ www.HAKI.com
3.		If in doubt call HAKI on +44 (0)1227 711072
4	I	Always Check/ Always confirm
5	<u>A</u>	Fall Hazard
6		Do this
7	X	Don't do this
8	Ň	Be Aware
9	<pre>C</pre>	Recycle damaged materials
10	${\bf contract in the second se$	Recommended Distance

Spinney House, Wilcox Close, Aylesham, Kent. CT3 3EP. Telephone: +44 (0) 1227 711072 vertemax@haki.com Registered in England No. 07254120 • VAT No. GB 992 7373 70

4.4		
11	×	Secure yourself against falling
12		Protect those below from falling equipment
13		Catch fan – Keep Clean from snow
14		Sheer Load
15		Tensile Load
16	C	Moment Load
17		Max Wind Load
18	+7	Check Weekly
19		Insert
20	×	Install
21	? Nm	Torque Spanner and settings

Spinney House, Wilcox Close, Aylesham, Kent. CT3 3EP. Telephone: +44 (0) 1227 711072 vertemax@haki.com www.HAKI.com Registered in England No. 07254120 • VAT No. GB 992 7373 70

22		Flat Head Screwdriver
22		
	a di la constante de la consta	
23		Cross Head/Phillips Screwdriver
	\bigcirc	
24		Tighten
25		Untighten
26		Tighten by hand
27	•	D The dealer had a second the second
27		Drill and select appropriate anchor
	∀ + + + <i>b</i>	
28	· · ·	Floor/General
29		Concrete slab/floor
25		
	Å	
	· · · · · · · · · · · · · · · · ·	
30		Timber Beam
31	75-130	Alu Beam

Spinney House, Wilcox Close, Aylesham, Kent. CT3 3EP. Telephone: +44 (0) 1227 711072 vertemax@haki.com www.HAKI.com Registered in England No. 07254120 • VAT No. GB 992 7373 70